Prospects for the study of the strangeness production within PHQMD model

V. Kireyeu¹, J. Aichelin², V. Kolesnikov¹, E. Bratkovskaya^{3,4}, A. Zinchenko¹, V. Vasendina¹, A. Mudrokh¹

The 5th International Conference on Particle Physics and Astrophysics 2020-10-08

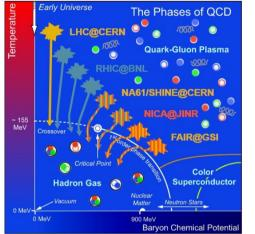
- 1 JINR, Dubna
- 2 SUBATECH, Nantes
- 3 GSI, Darmstadt
- 4 Goethe Universität, Frankfurt am Main

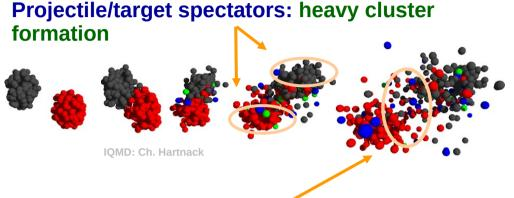
Outline

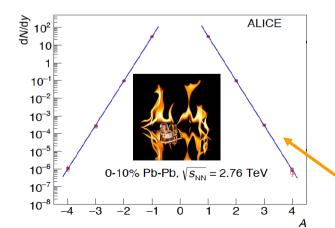
- 1. Introduction
- 2. PHQMD model: description, "bulk", clusters recognition (MST, SACA).
- 3. NICA experiments
- 4. Hypernuclei performance
- **5. Summary**

Introduction

The phase diagram of QCD





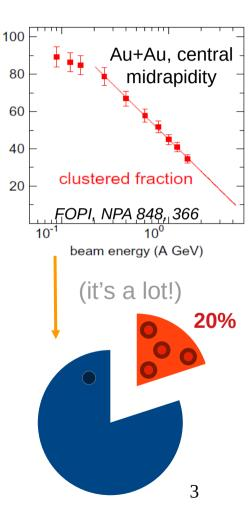


(Anti-) hypernuclei production:

Midrapidity: light clusters

- at mid-rapidity by Λ coalessance during expansion
- at projectile/target rapidity by rescattering/ absorption of Λ by spectators

High energy HIC – "Ice in a fire" puzzle: how the weakly bound objects can be formed in a hot environment?



clustered p fraction %

Models for the clusters and hypernuclei formation

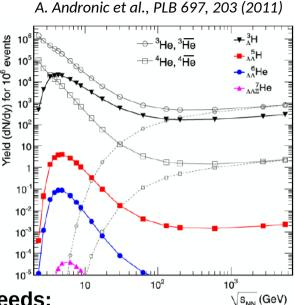
Existing models for clusters formation:

Statistical model:

- assumption of thermal equilibrium (difficult to justify at target and projectile rapidity)
- strong sensitivity of nuclei yields to choice of $T_{\rm ch}$
- binding energies are small compared to T_{ch}

Coalescence model:

 determination of clusters at a given point in time by coalescence radii in coordinate and momentum spaces
 But they don't provide information on the dynamics of clusters formation



In order to understand the microscopic origin of clusters formation one needs:

- a realistic model for the dynamical time evolution of the HIC
- dynamical modeling of cluster formation based on interactions

Cluster formation is sensitive to nucleon dynamics

=> One needs to keep the nucleon correlations (initial and final) by realistic nucleon-nucleon interactions in transport models:

QMD (quantum-molecular dynamics) – allows to keep correlations MF (mean-field based models) – correlations are smeared out

PHSD model



W. Cassing, E. Bratkovskaya, PRC 78 (2008) 034919; NPA831 (2009) 215; W. Cassing, EPJ ST 168 (2009) 3

PHSD is a non-equilibrium microscopic transport approach for the description of strongly-interacting hadronic and partonic matter created in heavy-ion collisions

Initial A+A collision

Partonic phase

Hadronization

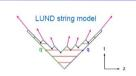
Dynamics: based on the solution of generalized off-shell transport equations derived from Kadanoff-Baym many-body theory

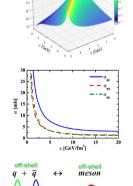
- Initial A+A collisions :
 - N+N 🛮 string formation 🖺 decay to pre-hadrons + leading hadrons
- **Formation of QGP stage** if local $ε > ε_{critical}$:
 - dissolution of pre-hadrons [] partons
- ☐ Partonic phase QGP:

QGP is described by the Dynamical QuasiParticle Model (DQPM) matched to reproduce lattice QCD EoS for finite T and μ_{R} (crossover)

- Degrees-of-freedom: strongly interacting quasiparticles: massive quarks and gluons (g,q,q_{bar}) with sizeable collisional widths in a self-generated mean-field potential
- Interactions: (quasi-)elastic and inelastic collisions of partons
- Hadronic phase Hadronization to colorless off-shell mesons and baryons: Strict 4-momentum

 _ and quantum number conservation





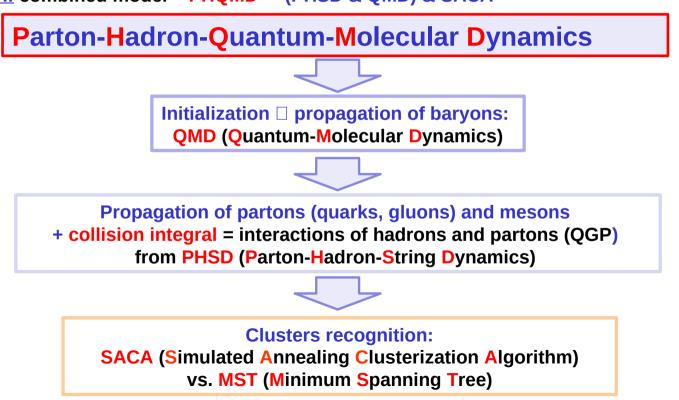
PHQMD model

J. Aichelin, E. Bratkovskaya, A. Le Fèvre, V. Kireyeu, V. Kolesnikov, Y. Leifels, V. Voronyuk, and G. Coci, Phys. Rev. C 101, 044905



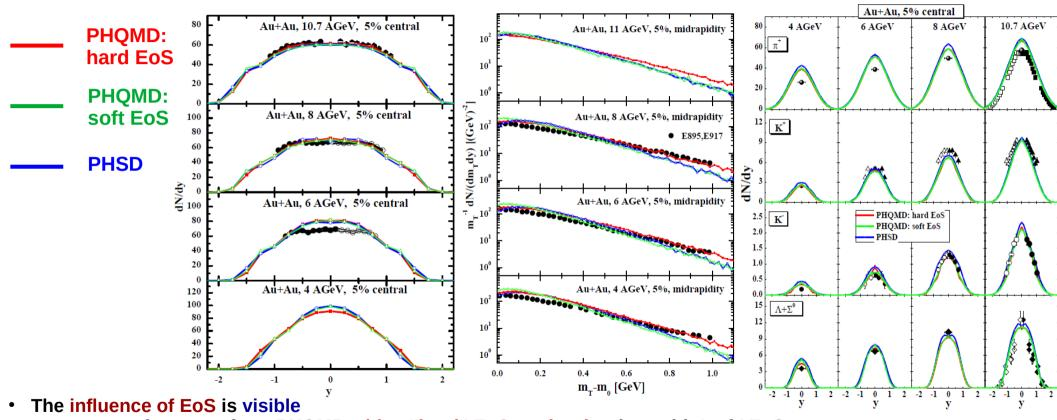
The goal: to develop a unified n-body microscopic transport approach for the description of heavy-ion dynamics and dynamical cluster formation from low to ultra-relativistic energies

Realization: combined model PHOMD = (PHSD & OMD) & SACA



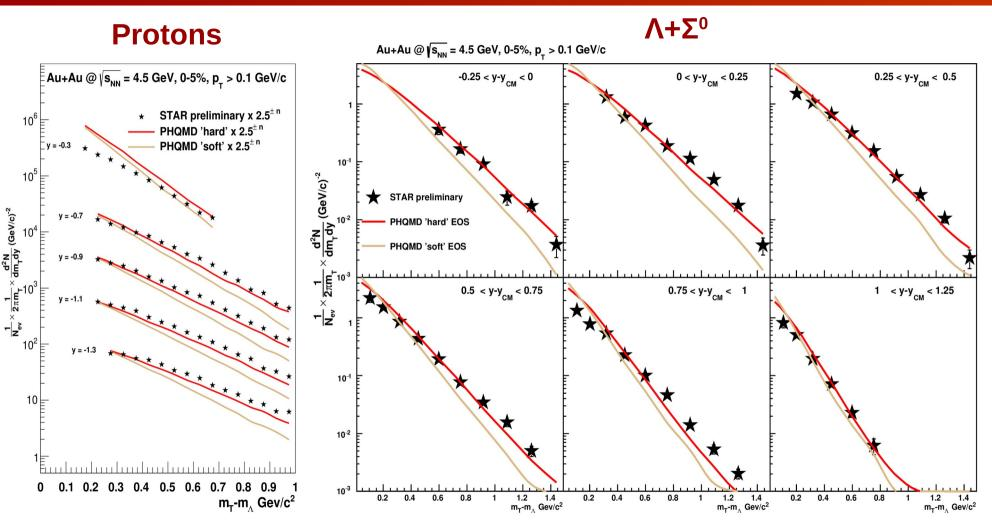
PHQMD: "bulk" at AGS

dn/dy and m_T distributions for p, π^+ , K^+ , K^- , $\Lambda + \Sigma^0$ from 5% central Au+Au collisions at 4, 6, 8, 10.7 A GeV



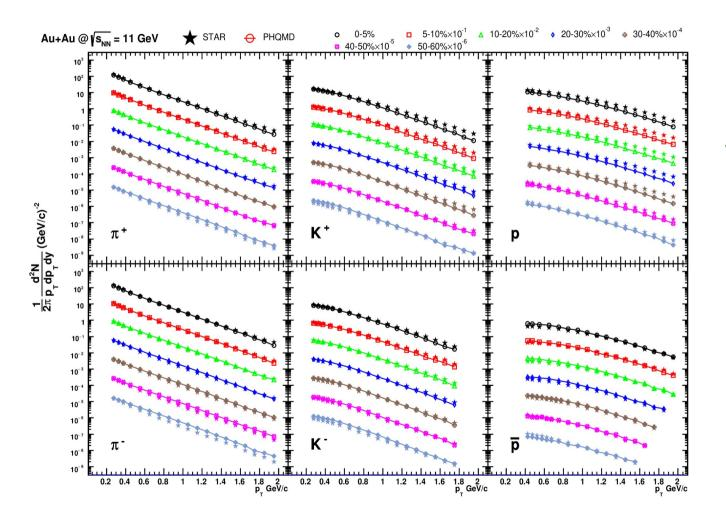
- m_T spectra of protons from PHQMD with a "hard" EoS are harder then with 'soft' EoS
- PHQMD results for the m_T spectra with "soft" EoS are in a good agreement with the PHSD spectra (with default "soft" EoS in the PHSD4.0) => QMD and MF dynamics gives similar results with similar EoS

PHQMD: "bulk" at STAR (fixed target)



PHQMD "hard" EoS describes STAR experimental data slightly better than "soft" EoS.

PHQMD: "bulk" at STAR



PHQMD "hard" EoS: good agreement with RHIC BES experimental data

STAR 'bulk' data: Phys. Rev. C 96, 044904 (2017)

Cluster recognition: MST

The Minimum Spanning Tree (MST) is a cluster recognition method applicable for the (asymptotic) final states where coordinate space correlations may only survive for bound states.

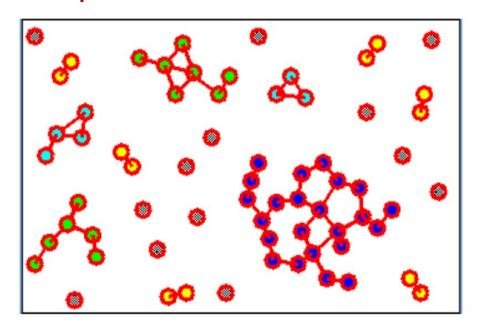
The MST algorithm searches for accumulations of particles in coordinate space:

1. Two particles are "bound" if their distance in coordinate space fulfills

$$|\mathbf{r}_i - \mathbf{r}_j| \le 4.0 \text{ fm}$$

2. Particle is bound to a cluster if it bounds with at least one particle of the cluster.

Inclusion of an additional momentum cuts (coalescence) lead to a small changes: particles with large relative momentum are mostly not at the same position

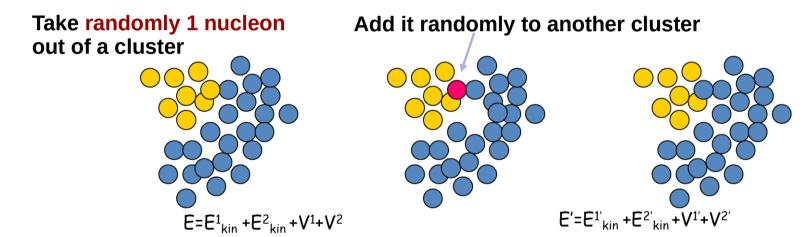


Cluster recognition: SACA

Simulated Annealing Clusterization Algorithm:

Based on idea by Dorso and Randrup (Phys.Lett. B301 (1993) 328)

- Take the positions and momenta of all nucleons at time t
- Combine them in all possible ways into all kinds of clusters or leave them as single nucleons
- Neglect the interaction among clusters
- Choose that configuration which has the highest binding energy:

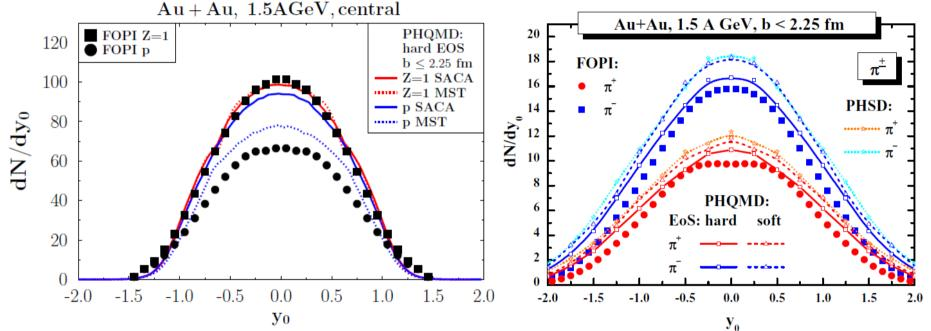


If E' < E take a new configuration

If E' > E take the old configuration with a probability depending on E'-E Repeat this procedure many times: leads automatically to finding of the most bound configurations

PHQMD: light clusters and "bulk" dynamics at SIS

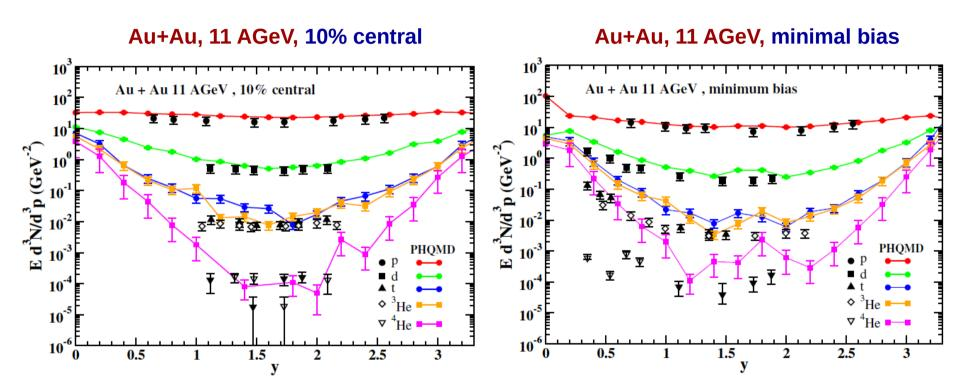
Scaled rapidity distribution $y_0 = y/y_{proj}$ in central Au+Au reactions at 1.5 AGeV



- 30% of protons are bound in clusters at 1.5 A GeV
- Presently MST is better identifying light clusters than SACA => To improve in SACA: more realistic potentials for small clusters, quantum effects
- Pion spectra are sensitive to EoS: better reproduced by PHQMD with a "hard" EoS
- PHQMD with soft EoS is consistent with PHSD (To improve in PHQMD: momentum dependent potentials)

PHQMD: light clusters at AGS

The invariant multiplicities for p, d, t, 3 He, 4 He at p_T <0.1 GeV versus rapidity



PHQMD: clusters recognition by MST provides a reasonable description of exp. data on light clusters at AGS energies

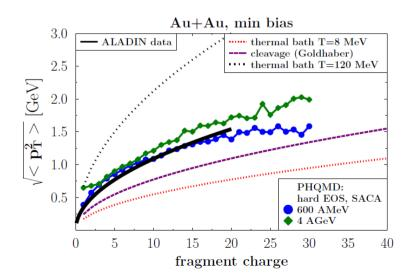
PHQMD: heavy clusters

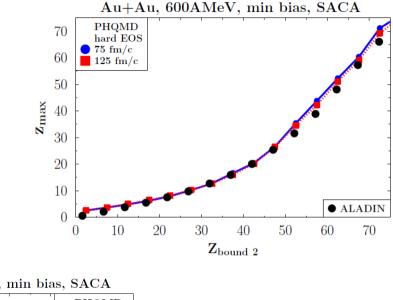
Heavy clusters (spectator fragments): experim. measured up to $E_{beam} = 1$ AGeV (ALADIN Collab.)

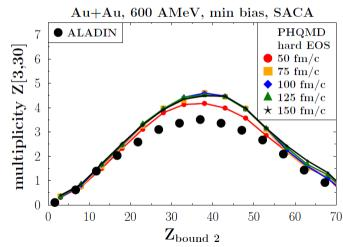
PHQMD with SACA shows an agreement with ALADIN data for very complex cluster observables as

- Largest clusters (Z_{bound})
- Energy independent 'rise and fall'

• Rms p²_T





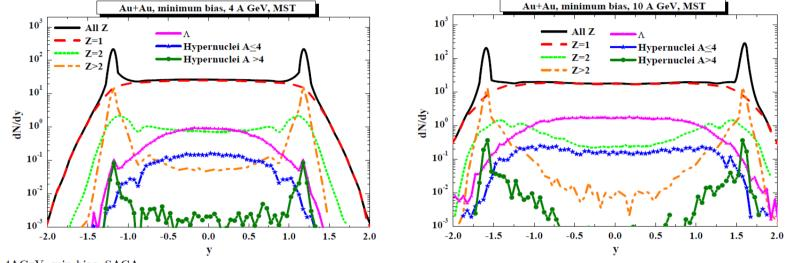


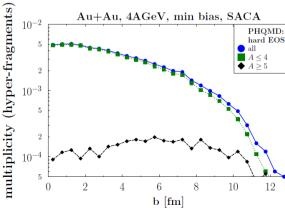
$$Z_{\text{bound } 2} = \sum_{i} Z_{i} \Theta(Z_{i} - (1 + \epsilon))$$

14

PHQMD: hypernuclei

PHQMD results (with a hard EoS and MST algorithm) for the rapidity distributions of all charges, Z = 1, Z = 2, Z > 2, as well as Λ 's, hypernuclei $A \le 4$ and A > 4 for Au+Au at 4 and 10AGeV





Central collisions → **light hypernuclei**

Peripheral collisions → **heavy hypernuclei**

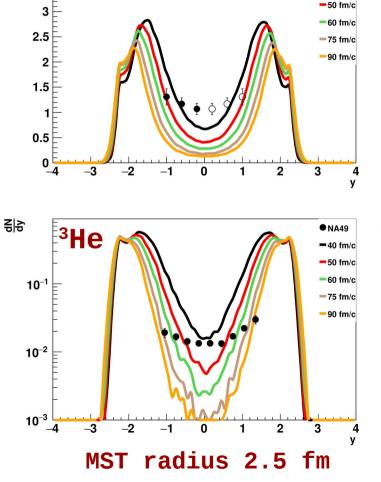
Penetration of Λ 's, produced at midrapidity to target/projectile region due to rescattering

→ Possibility to study ∧N interaction

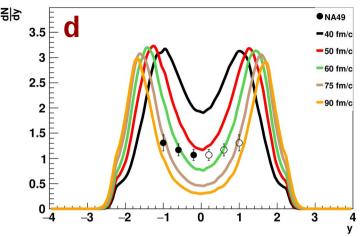
PHQMD: time evolution in Pb+Pb @ √s_{NN} = 8.8 GeV

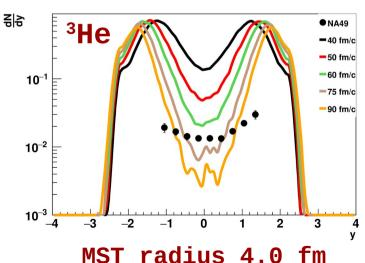
● NA49

-40 fm/c



징승





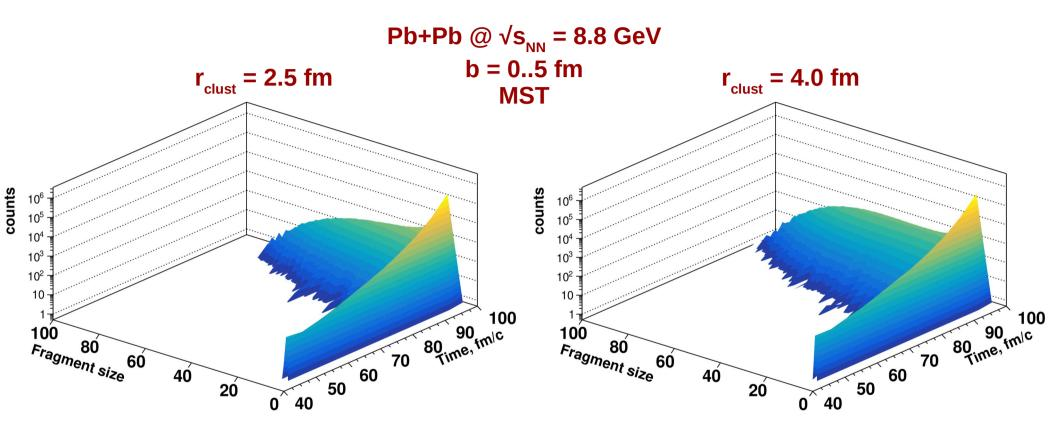
Experimental data: NA49

Clusters with different masses are formed at different times.



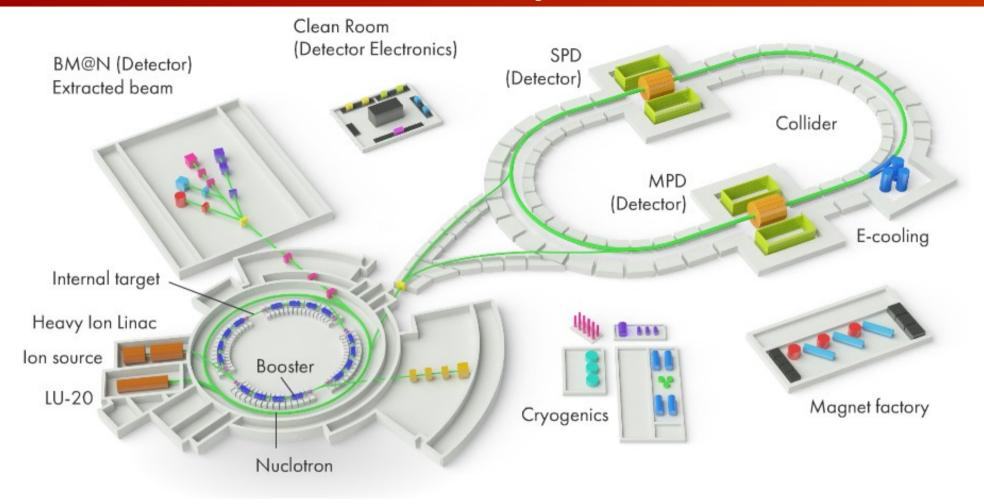
This shows the importance of the dynamic clusters formation

PHQMD: clusters stability



Light fragments may be stable starting from early time steps. Stable here is a cluster which does not change its internal structure up to the final time step.

Nuclotron-based Ion Collider fAcility

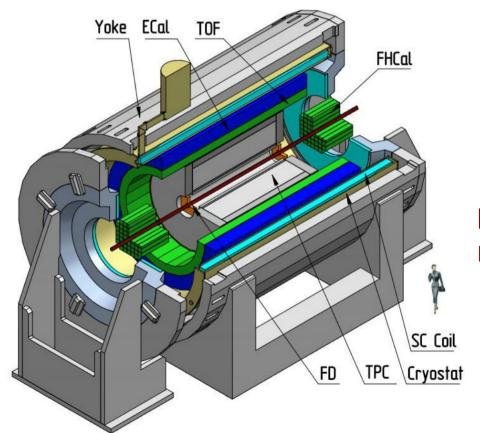


L = 10^{27} cm⁻²s⁻¹ – heavy ions beams, L = 10^{32} cm⁻²s⁻¹ – polarized p, d beams 18

Future experiments at NICA: MPD

Multi Purpose Detector: study of hot and dense matter

Collision energy up to √s_{NN} = 11 GeV (Au+Au)





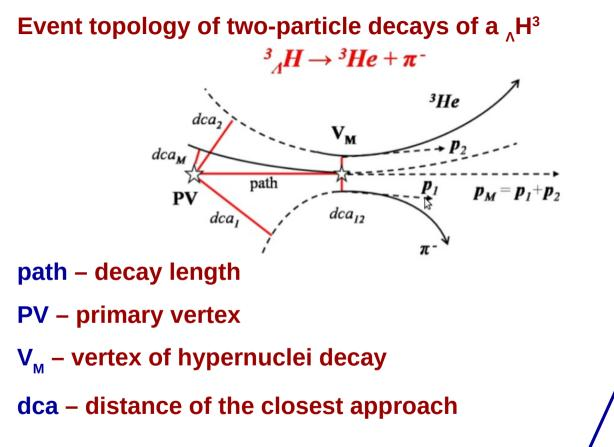
Max net baryon density



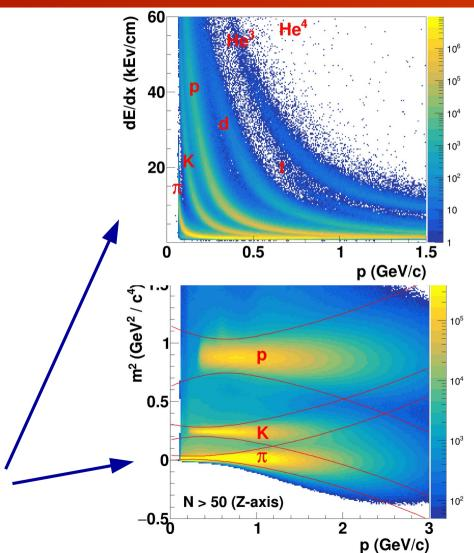
Mixed phase similar to the matter in neutron star mergers



³H_∧ hypernuclei reconstruction

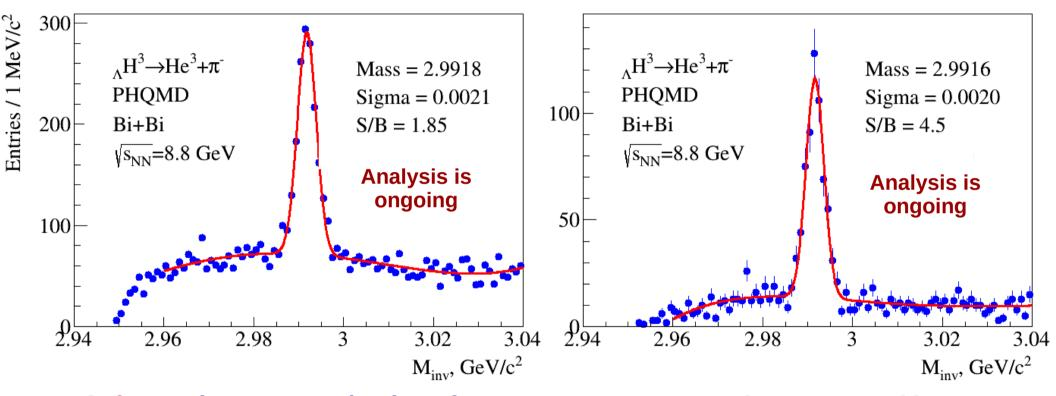


Combined PID (dE/dx+TOF) and topological cut to enlarge signal significance



PHQMD: hypernuclei performance at MPD (ongoing analysis)

Reconstructed invariant mass spectra of AH3: 2-prong decay mode.



Soft cuts, large contamination of misidentified daughters mainly from spallation reactions in the material

Strong cuts, better PID and lower contamination of wrongly identified specie, but lower efficiency

Summary

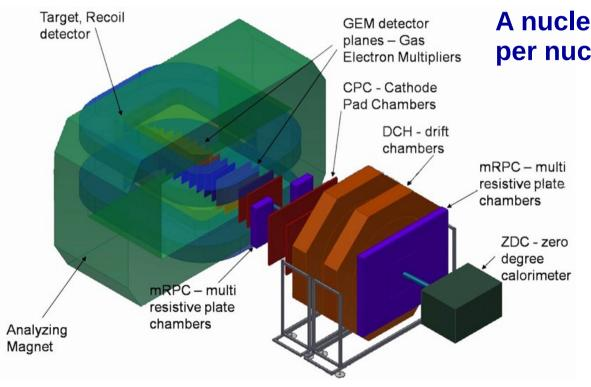
Density frontier is an interesting area of the QCD phase diagram and its study could lead to interesting discoveries.

Future NICA experiments are designed for the study of HIC at the strangeness threshold energies and maximal net baryon densities.

MPD offers good opportunities for studies of heavy strange probes at the NICA facility.

The PHQMD is a microscopic n-body transport approach for the description of heavy-ion dynamics and cluster formation which may provide the theory for the hypernuclei formation in the hot and dense matter of NICA experiments (good agreement with the existing data!).

Baryonic Matter at the Nuclotron: 1st experiment of the NICA project

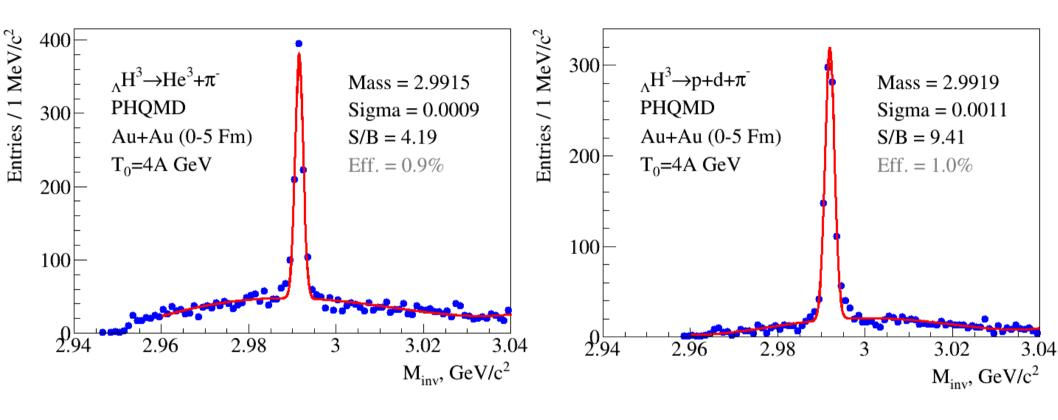


A nucleus-nucleus collisions 1 – 4.5 GeV per nucleon → baryon dominated fireball

Densities up to 3x-4x normal baryon density

Strangeness kinematic threshold:

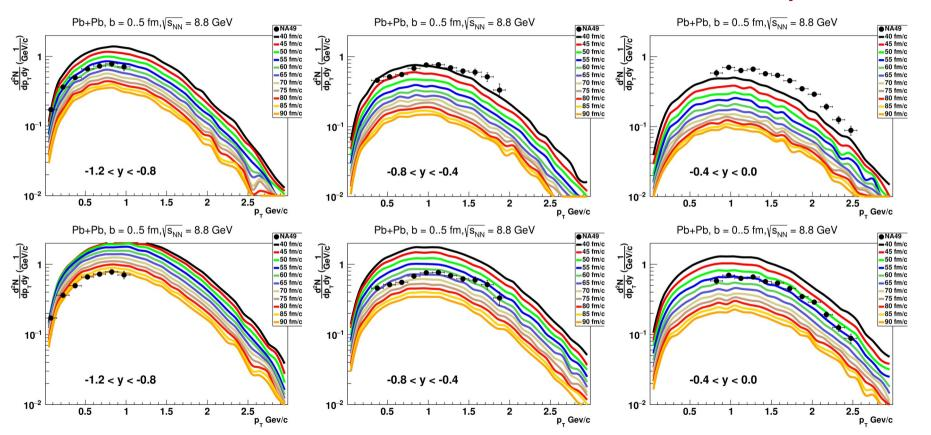
- Strange mesons
- Hyperons
- Multi-strange particles
- Hypernuclei



Reconstructed invariant mass spectra of $_{\Lambda}H^3$: 2-prong and 3-prong decay modes. Narrow peaks with σ of the Gaussian fit about 1 MeV/c² with quite high significance and signal-to-background ratio.

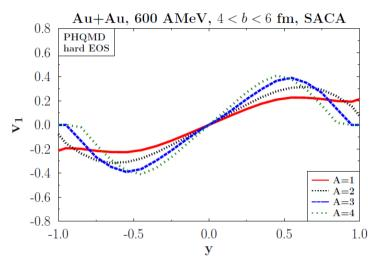
Deuterons

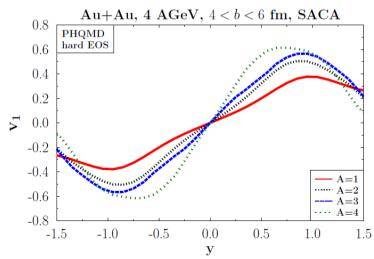
Experimental data: NA49



MST radius 2.5 fm

MST radius 4.0 fm



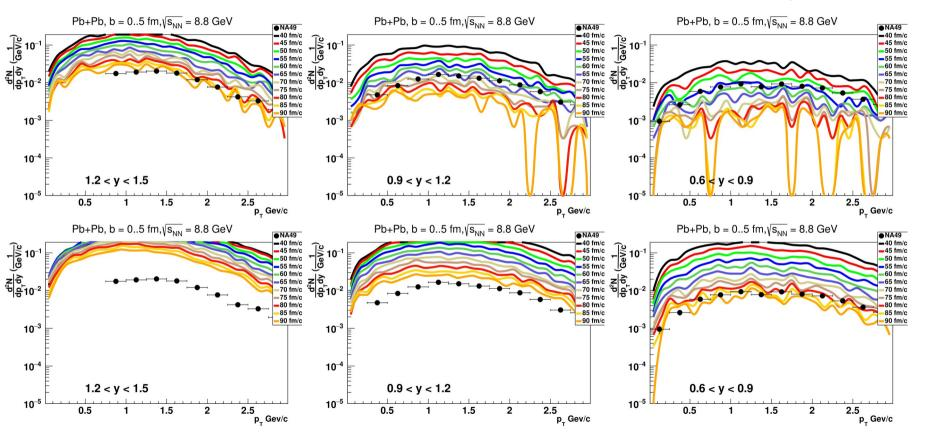


PHQMD with hard EoS, with SACA: v₁ of light clusters (A=1,2,3,4) vs rapidity for mid-central Au+Au at 600 AMeV, 4AGeV

- v₁: quite different for nucleons and clusters (as seen in experiments)
- Nucleons come from participant regions (small density gradient) while clusters from interface spectator-participant (strong density gradient)
- v₁ increases with E_{beam}

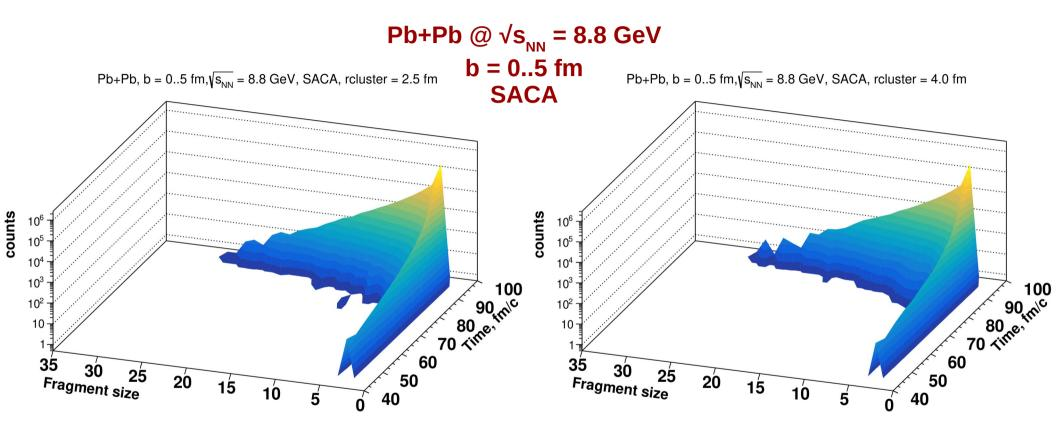


Experimental data: NA49



MST radius 2.5 fm

MST radius 4.0 fm



Light fragments may be stable starting from early time steps. Stable here is a cluster which does not change its internal structure up to the final time step.